W8468

-UN-01JAN94



JOHN DEERE 25 COMBINE HEADER TRANSPORT FRAME (MANUFACTURED 1981-1985)

(SPECIFICATIONS AND DESIGN SUBJECT TO CHANGE WITHOUT NOTICE)

# **SERIAL NUMBERS**

WHEN WRITING ABOUT OR FILLING OUT WARRANTY CLAIMS, USE ALL NUMBERS, LETTERS AND SPACES SHOWN ON THE SERIAL NUMBER PLATE.

# **SERIAL NUMBER PLATE**

1501

1501 - DESIGNATES TRANSPORT FRAME SERIAL NUMBER

THE TRANSPORT FRAME SERIAL NUMBER PLATE IS LOCATED ON THE FRONT CROSS BEAM OF FRAME.

# SERIAL NUMBER LISTING INFORMATION

SERIAL NUMBER INFORMATION IS LISTED TO SHOW ON WHICH MACHINES EACH PART CAN BE USED; FOR EXAMPLE:

THE PART CAN BE USED ON ALL MACHINES.

000000- THE PART CAN BE USED ON ALL MACHINES BEGINNING WITH THE SERIAL NUMBER LISTED.

-000000 THE PART CAN BE USED ON ALL MACHINES UP TO AND INCLUDING THE SERIAL NUMBER

LISTED.

000000-000000 THE PART CAN BE USED ON ALL MACHINES BETWEEN AND INCLUDING THE SERIAL NUMBERS LISTED.

WHEN XXXXXX'S ARE LISTED IN PLACE OF A SERIAL NUMBER, A SERIAL NUMBER CHANGE WAS MADE BUT THE EXACT SERIAL NUMBER WAS NOT AVAILABLE WHEN THE CATALOG WAS PRODUCED.

# **IMPORTANT**

THIS PARTS CATALOG CONTAINS COMPLETE PARTS INFORMATION ON THE 25 COMBINE HEADER TRANSPORT FRAME. VINTAGE IS DETERMINED BY SERIAL NUMBERS UNDER WHICH FRAMES WERE MANUFACTURED. IT IS IMPORTANT THAT THE CORRECT SERIAL NUMBER BE USED WHEN ORDERING PARTS.

#### **DIRECTION ARROW**

ARROWS ARE USED WITH ILLUSTRATIONS TO INDICATE THE FRONT OF THE UNIT. "RIGHT-HAND" AND "LEFT-HAND" SIDES ARE DETERMINED BY FACING IN THE DIRECTION OF MACHINE FORWARD TRAVEL.

#### **BOX-ENCLOSED ILLUSTRATIONS**

A KEY NUMBER, SHOWN IN THE PARTS LIST, IS ASSIGNED TO A BOX ENCLOSING ALL PARTS SOLD AS A SERVICE ASSEMBLY. A BOX NOT KEYED INCLUDES NON-CURRENT PARTS.

# **KITS**

KIT INFORMATION WILL BE FOUND IMMEDIATELY FOLLOWING THE STORY IN WHICH IT IS USED. THE ILLUSTRATION IS REPEATED WITH ONLY THE KIT PARTS CALLED OUT AND WITH ALL OTHER PARTS SHOWN IN PHANTOM FOR RELATIONSHIP.

#### BOLT AND CAP SCREW STRENGTH IDENTIFICATION

BOLTS AND CAP SCREWS REQUIRED TO HAVE HIGH-STRENGTH QUALITIES EQUIVALENT TO SAE GRADE 8 ARE IDENTIFIED THROUGHOUT THIS CATALOG BY THE DESCRIPTION HS SAE 8. ALL STANDARD BOLTS AND CAP SCREWS ARE SAE GRADE 5 OR LOWER.

#### COMPLETE GOODS LISTINGS

COMPLETE GOODS ARE LISTED IN BOLD FACE TYPE. ORDER SEPARATELY. DO NOT INCLUDE ON REPLACEMENT PARTS ORDER.

#### SI UNITS OF MEASURE

METRIC DIMENSIONS ARE GIVEN, WHERE APPLICABLE, THROUGHOUT THIS PARTS CATALOG.

#### CHANGE INDICATOR LINE

CHANGES AFFECTING THE ORDERING OF PARTS ARE IDENTIFIED BY VERTICAL LINES MARKED IN THE LEFT-HAND MARGIN OF REVISED PARTS LISTING IMAGES. A LINE IS ALSO AT THE LEFT-HAND EDGE OF THE SAME PART NUMBER IN THE NUMERICAL INDEX TO SHOW THE LOCATION OF REVISED INFORMATION.

# **ALPHABETICAL INDEX**

D	PAGE	GRID	PAG
DECALS	10		
E	_		
	9		
FRAME	6		
н			
HITCH	8		
KIT, DECAL	10		
L			
LIGHT BAR,TRAILER (FRANCE)LIGHTS AND REFLECTORS (FRANCE)	7A 7A		
R			
REFLECTORS AND LIGHTS (FRANCE)	7A		
W			
WIRING HARNESS BRACKETS (FRANCE)WIRING HARNESS, LIGHTS AND REFLECTORS FRANCE)	7A 7A		
	E EMBLEM, SLOW MOVING VEHICLE  F FRAME  H HITCH  K KIT, DECAL  L LIGHT BAR,TRAILER (FRANCE) LIGHTS AND REFLECTORS (FRANCE)  R REFLECTORS AND LIGHTS (FRANCE)  W WIRING HARNESS BRACKETS (FRANCE)	D DECALS	D DECALS

Thanks very much for your reading,

Want to get more information,

Please click here, Then get the complete
manual



# **NOTE:**

If there is no response to click on the link above, please download the PDF document first, and then click on it.

Have any questions please write to me: admin@servicemanualperfect.com

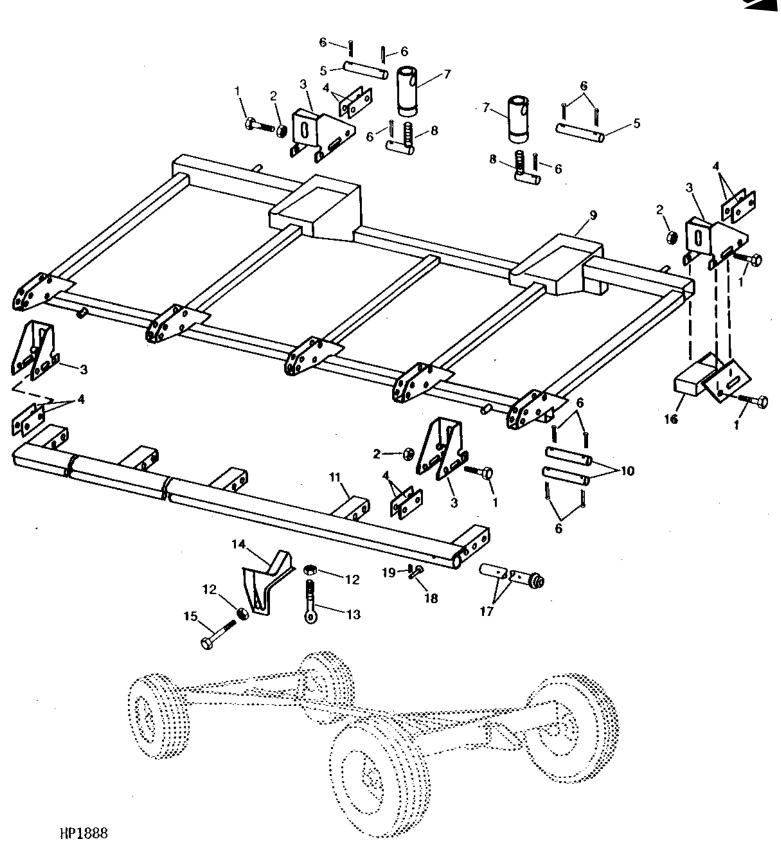
MEMORANDA

FRAME



-UN-01JAN94





1/2" X 4-3/4"
USE WITH 218, 220 AND 222 PLATFORMS AND 643

(USE WITH 854A AND 1253A ROW CROP HEADS) (USE WITH 854A AND 1253A ROW CROP HEADS)

AND 653-A HEADS ONLY (SUB FOR AH112530)

KEY	PART NO.	PART NAME	QTY	SERIAL NO.	REMARKS
1	19H1828	CAP SCREW	8		7/16" X 4"
	19H2348	CAP SCREW	AR		7/16" X 5" USE WITH AH111337 SPACER ONLY, (4 REQ ON 965, 2 REQ ON 1065-A)
2	K40006	LOCK NUT	8		,
3	W33907	BOLSTER	4		
4	H110026	STRAP	8		
5	H148933	PIN	2		(SUB H148933) (SUB FOR H109505)
6	11M7040	COTTER PIN	26		6.300 X 50 MM
7	AH108207	HUB	2		
8	AH108328	PIN	2		
9	AH108198	FRAME	1	-1500	(SUB AH112397)
	AH112397	FRAME	1	-2500	(SUB AH119055)
	AH119055	FRAME	1		
10	H148930	PIN	10		(SUB FOR H95041 OR H118182)
11	AH108205	RAIL	1	-1500	(SUB AH112399)
	AH112399	RAIL	1		
12	E54809	LOCK NUT	8		
13	E55604	EYEBOLT	4		
14	AH108203	SUPPORT	4	-1500	(SUB AH112400)
	A I I 4 4 O 4 O O	0110000			

4

2

2

2

1701-

1701-

**FRAME - CONTINUED** 

AH112400

19H2224

AH111337

AH115253

D10033

B32630

17 18

19

**SUPPORT** 

**SPACER** 

TUBE

PIN

CAP SCREW

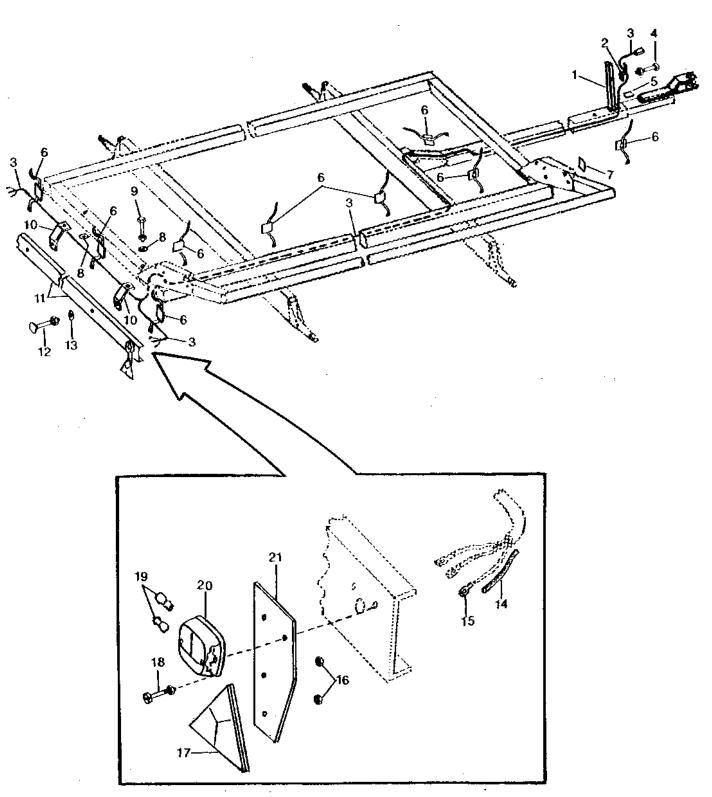
SPRING LOCKING PIN

WIRING HARNESS, LIGHTS, REFLECTORS AND BRACKETS (EXPORT) (SERIAL NO. 600001- )

HP2293

-UN-01JAN94





. HP2293

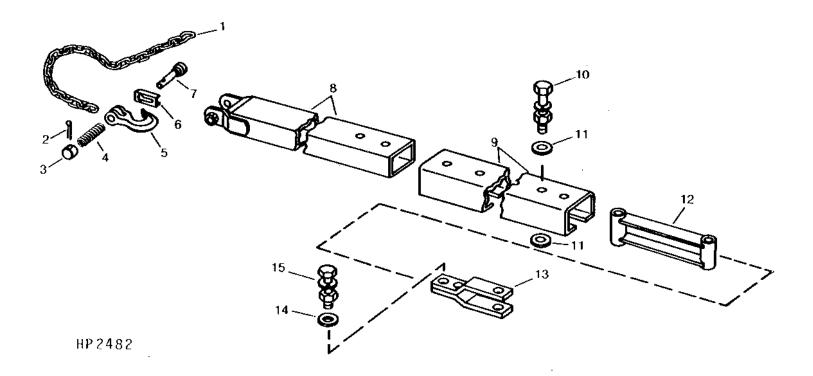
# WIRING HARNESS, LIGHTS, REFLECTORS, AND BRACKETS (EXPORT) - CONTINUED (SERIAL NO. 600001- )

KEY	PART NO.	PART NAME	QTY	SERIAL NO.	REMARKS
1	AH119087	SUPPORT	1		
2	AH78124	CLIP	1		
3	AH119117	WIRING HARNESS	1		
	AZ15002	ELECTRICAL PLUG	<u></u>		
4	19H1900	CAP SCREW	1		5/16" X 3/4"
7	12H303	LOCK WASHER	1		5/16"
	14H785	NUT	<u> </u>		5/16"
5	H122834	DECAL	1		CAUTION
6	Z36647	CLAMP	18		CAUTION
7	H122835	DECAL	10		RAIL POSITION
8	24H1305	WASHER	1		RAIL POSITION
9	19H2228	CAP SCREW	2		3/8" X 4"
_9	12H304	LOCK WASHER	2		3/8"
	14H812	NUT	2		3/8"
10	H122533	BRACKET	2		3/0
10 11	H122648	LIGHT BAR			
12	03H1540	BOLT	1		5/16" X 3/4"
12			2		
	12H303 14H785	LOCK WASHER	2 2		5/16" 5/16"
40		NUT	_		
13	24H1136	WASHER	2		11/32" X 11/16" X 0.065"
14	R77503	TUBE	1		3/8" HEAT SHRINK (PKG. OF (8) IN RE11154 KIT)
15	U46662	TERMINAL	AR		CONNECTOR, ONE CONTACT SINGLE BODY,MALE (IN RE11154 KIT)
16	14M7027	NUT	4		M6
	12M7006	LOCK WASHER	4		6.100 MM
17	AZ13425	REFLECTOR	2		TRIANGLE
18	21M7142	SCREW	4		M5 X 25
	12M7064	LOCK WASHER	4		5.100 MM
	14M7028	NUT	4		
19	57M7014	BULB	4		
20	AL67208	LAMP	1		(SUB FOR AT43600) LEFT HAND
	AL67206	LAMP	1		(SUB FOR AT43601) RIGHT HAND
21	Z26096	BRACKET	1		

НІТСН

-UN-01JAN94

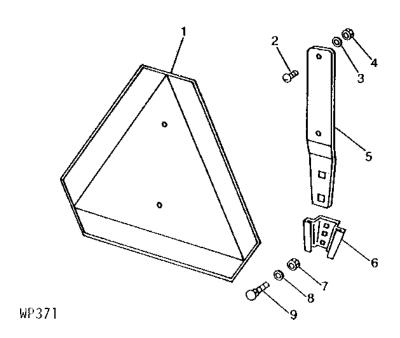
HP2482



KEY	PART NO.	PART NAME	QTY	SERIAL NO.	REMARKS
1	AR100279	LINK CHAIN	1	2501-	
ż	34H248	SPRING PIN	1	2501-	1/8" X 13/16"
3	R74597	RETAINER	1	2501-	170 / TO/TO
4	R74594	SPRING	1	2501-	
5	R69398	HOOK	1	2501-	
6	R74596	LATCH	1	2501-	
7	R74595	PIN	1	2501-	
8	AH108204	TUBE	1		
9	H109497	BEAM	1		
10	19H2725	CAP SCREW	2		3/4" X 3-3/4"
	12H236	LOCK WASHER	2		3/4"
	14H794	NUT	2		3/4"
11	24H1236	WASHER	4		13/16" X 2" X 0.149"
12	AH108528	SPACER	1		
13	AW21472	CLEVIS	1	-2500	(SUB AW25105)
	AW25105	CLEVIS	1	2501-	
14	N72306	WASHER	2	2501-	
15	19H1734	CAP SCREW	2	-2500	5/8" X 2"
	19H1824	CAP SCREW	2	2501-	5/8" X 2-1/4"
	12H294	LOCK WASHER	2		5/8"
	14H1039	NUT	2		5/8"

# SLOW MOVING VEHICLE EMBLEM

WP371 -UN-01JAN94

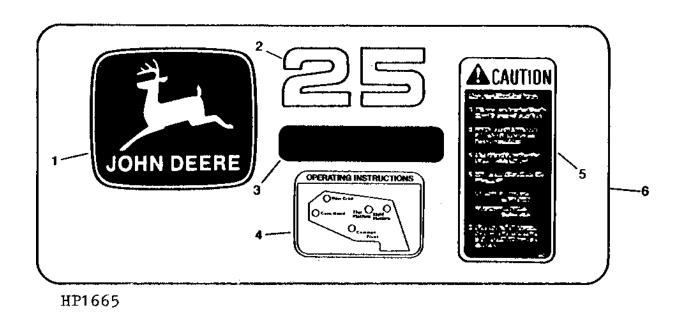


KEY	PART NO.	PART NAME	QTY	SERIAL NO.	REMARKS
1	AR61194	SIGN	1		
2	21H1148	SCREW	2	0.190" X 3/4"	
3	12H246	LOCK WASHER	2	0.190"	
4	14H778	NUT	2	0.190"	
5	JD5404	BRACKET	1		
6	JD126	SOCKET	1		
7	14H785	NUT	2	5/16"	
8	12H303	LOCK WASHER	2	5/16"	
9	03H1540	BOLT	2	5/16" X 3/4"	

-UN-01JAN94

HP1665

**DECALS** 



KEY	PART NO.	PART NAME	QTY	SERIAL NO.	REMARKS
1	JD5597 W33360	DECAL DECAL	1		LEAPING DEER, 100 MM (4")
3	JD5901	REFLECTOR	2		(RED) (SUB FOR JD5578)
4	H110063 H114781	DECAL DECAL	1 1	-1500	(SUB H114781) OPERATING INSTRUCTIONS (RAILING POSITIONS)
5	W33460	DECAL	1		"CAUTION"
6	AW22422	KIT	1		(SUB H114781, (2) JD5901, JD5597, W33360 AND W33460)